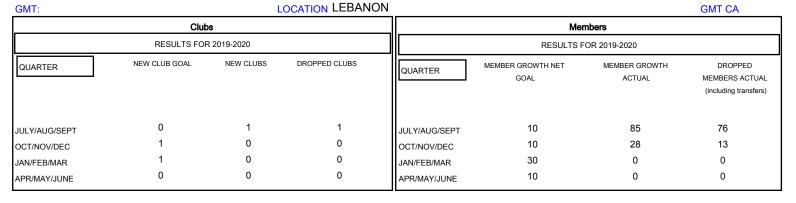
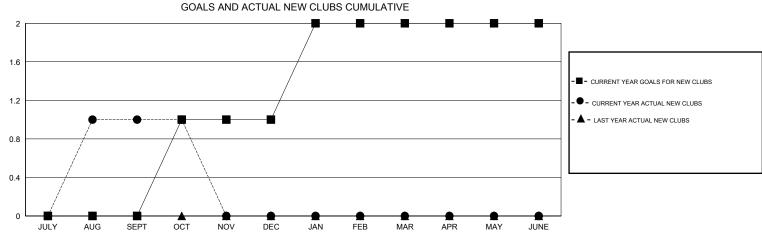
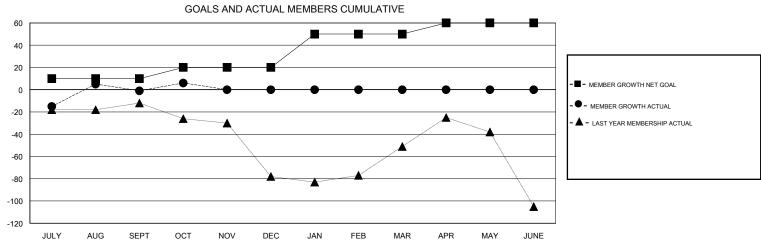
MONTHLY MEMBERSHIP PROGRESS REPORT

District 351







DROPPED CLUBS: 1 DROPPED MEMBERS		23 CLUBS OF 114 ADDED 1 OR MORE NEW MEMBERS	GENDER DISTRIBU MALE FEMALE	<u>UTION</u> 1,284 (54.15%) 1,087 (45.85%)	
DECEASED	1	CLICK HERE FOR CUMULATIVE	TOTAL FAMILY UNIT MEMBERS		643
CLUB CANCELLED OTHER	0 88	MEMBERSHIP DATA	FAMILY MEMBERS PAYING HALF DUES		365
TOTAL	89		5525		

Results as of: 10/31/2019